

Family Enrollment

Youth Member Enrollment

Maryland 4-H enrollment follows the calendar year. 4-H youth members and adult volunteers must enroll in the Maryland 4-H program each year to participate in 4-H clubs/units, projects, programs, events, and activities.

Each year on January 1, the 4-H Online system "re-sets" all youth and adult membership records for the new year. Shortly after the system re-sets, 4-H Online will be open to accept enrollment for the new program year. To enroll in Maryland 4-H, each 4-H family must create or log in to their family profile and individually enroll each family member who wants to participate in 4-H. While new members can join 4-H at any time during the year, youth members who are returning for another year of 4-H should re-enroll by **March 1**. County/city programs may set earlier re-enrollment deadlines.

All Maryland 4-H youth members pay an annual state enrollment fee of \$10.00 per child. The enrollment fee is "capped" at \$30.00 for a family; if more than three children from a family are enrolled in 4-H the family will pay a maximum of \$30.00. The enrollment fee applies to 4-H youth members of all ages, including Cloverbuds. There is no enrollment fee for adults.

The annual enrollment fee must be paid through 4-H Online when the youth member is enrolled. 4-H Online payment requires a valid bank-issued credit/debit or a prepaid debit card. The card number must be entered when the youth enrollment is submitted, but the fee is not charged to the card until the enrollment is approved by a 4-H Online Manager. Each youth member's enrollment fee is charged to the designated card in a separate transaction. The first three youth enrollments approved for a family are charged for the \$10.00 enrollment fee; any additional youth members of that family are not charged a fee because the family cap has been met.

After a card number has been entered for payment once it remains linked to the family profile, so it does not have to be entered again. Credit/debit card numbers are not stored in the 4-H Online; they are only processed through the system. 4-H Online is certified as a secure financial processor. Families can manage their linked payment methods in their 4-H Online family profile.

Certain 4-H units are designated as "no-fee" units. These units are funded by sources other than membership fees. Youth who join <u>ONLY</u> one of the designated "no-fee" 4-H units will not be charged the \$10.00 enrollment fee. There will be no payment required when the youth submits their enrollment.

Some counties and/or clubs may charge additional enrollment fees to cover cost of supplies, materials, insurance, etc. Follow the instructions of the county or club regarding payment of those local fees. County and club fees are NOT paid through 4-H Online at this time.

To enroll a youth family member in 4-H, follow these steps:

Log in to 4-H Online

- The e-mail address associated with the 4-H Online family profile is the login ID.
- Password can be re-set using the link below the signin fields

DO NOT CREATE A NEW 4-H ONLINE FAMILY PROFILE IF ONE ALREADY EXISTS.Contact your local 4-H office if you need help locating or logging in to your 4-H Online family profile.







Family Enrollment

Locate or create the youth member record

- If the youth already has a Member record, click the Enroll Now link next to the youth's name
- If the youth does not have a Member record, click Add Member and create a new youth Member profile
 - Refer to the Family Profile help guide for information on creating new member profiles

DO NOT CREATE A NEW MEMBER RECORD IF ONE ALREADY EXISTS!

Once the youth Member profile is accessed or created, you will be asked to enter the member's school grade, then to confirm you want to enroll the member in 4-H.

After clicking **Enroll** you will see the instructions for the first enrollment screen (Units)

TIP: Be sure to read each instruction screen before proceeding to the next enrollment step.

1. Enrollment Units

4-H units are how youth participate in 4-H. Youth members must select at least one 4-H unit to join 4-H. There are several types of 4-H units to choose from:

- 4-H Clubs
- 4-H In School programs
- 4-H After School programs
- 4-H Camping programs

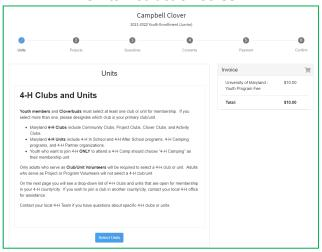
You will be able to identify the type of 4-H unit from its name in 4-H Online:

- Lucky Four 4-H Club
- Clover Elementary 4-H In School
- Cloverville Community Center 4-H After School
- **4-H Camping** Clover County

You can learn more about the 4-H units available in your county/city 4-H program by contacting your local 4-H office.

After reading the instructions for the Units section, click **Select Units.**

Units Instruction Screen





Family Enrollment

A window will open that displays all 4-H units in your county/city 4-H program that are accepting members. You will see **only** units that are located in your 4-H county/city or that are open to all 4-Hers across Maryland.

- Click Add to select a unit and add it to your enrollment.
- Click the Select Units button and repeat to add more units, if you like.

There is no limit on the number of units a 4-H member may join, but 4-Hers are expected to actively participate in each unit.

If you want to join a unit that is located in a different 4-H county/city, contact your local 4-H office for assistance.

If you have chosen more than one unit, you must designate one as your **primary unit**. If necessary, click the **Change to Primary** button to mark the unit you want to be your primary.

- If you select <u>both</u> a club and other types of units, you must designate the **4-H Club** as your primary unit.
- If you select more than one 4-H Club, it is your choice which one is your primary unit.

To remove a unit from your enrollment, click the trash can icon next to the unit name/type.

Once you have added all units you want to participate in for the 4-H year, click the **Next** button.

2. Projects

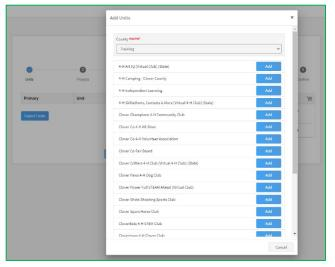
Youth must select at least one 4-H project. There is no limit to the number of projects a 4-Her can select, but they must be willing to complete project work in each of them. Project work may include attending meetings, giving talks, creating exhibits, entering contests or fairs, completing a 4-H Project Record Book, etc.

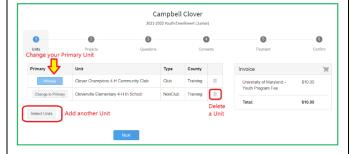
Cloverbud members (ages 5-7) may only enroll in one of two projects:

- The Cloverbuds project, which includes a variety of ageappropriate activities on different topics
- The 4-H Camping project, if the member is enrolling to participate in a Maryland 4-H Camp.

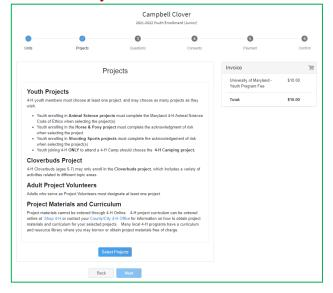
Youth new to 4-H who do not know what projects they want to pursue are encouraged to choose **Exploring 4-H** as their project. Youth who are joining Maryland 4-H just to attend a 4-H camp may choose **4-H Camping** as their project.

Units Selection Menu





Projects Instruction Screen





Family Enrollment

After reading the instructions for the Projects section, click **Select Projects.** A window will open that displays 4-H projects the member may choose from. To select projects:

- Select the unit you want your project to be associated with. Only 4-H units you added to your enrollment in the previous step will be displayed.
- Click the Add button next to the project you want to add to your enrollment. Repeat to add more projects, if you like.

Certain projects will have required agreements or acknowledgements that must be completed before the project can be added to the enrollment. The projects are:

Animal Science Projects:

The Maryland 4-H Code of Animal Science Ethics applies to all 4-H projects involving live animals. It will appear for each animal science project the 4-Her chooses. The 4-Her and a parent/guardian must read, agree to, and sign the agreement by typing their names in the required fields. The project may not be added to the enrollment unless agreement is documented.

The Code of Animal Science Ethics is required even if the member does not intend to show or interact with live animals as part of the project. Contact your local 4-H Educator if you have questions about the Code or how it applies to your project.

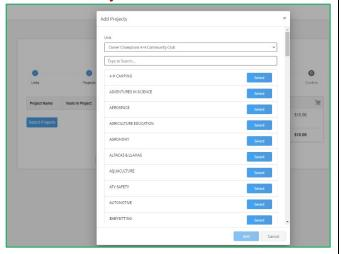
Shooting Sports Projects:

The **Shooting Sports Project Consent** notifies 4-Hers of the potential risks of participating in Shooting Sports project activities. It will appear for each Shooting Sports discipline project the 4-Her chooses. The 4-Her and a parent/guardian must read and sign the acknowledgement by typing their names in the required fields. The project may not be added to the enrollment unless agreement is documented.

Horse & Pony Project:

The Horse & Pony Project Consent notifies 4-Hers of the potential risks of participating in Horse & Pony project activities. The 4-Her and a parent/ guardian must read and sign the acknowledgement by typing their names in the required fields. The project may not be added to the enrollment unless agreement is documented.

Projects Selection Menu



Maryland 4-H Code of Animal Science Ethics

4-H members enrolled in animal science projects (e.g., beef, camelids, dairy, dog, goat, horse, poultry, rabbit, sheep, small pet, and swine) shall, at all times, conduct themselves with honesty and good sportsmanship, including while with their projects and at all 4-H animal science activities and events. Their conduct should always reflect the highest standards of honor and dignity to promote the advancement of 4-H and its animal science program. 4-H members, as well as parents, UME volunteers and others working with them, are under an affirmative responsibility to do more than avoid improper conduct or questionable acts; and their conduct and values must serve as a positive influence on others.

This Code of Ethics applies to all 4-H members who are enrolled in animal science projects, and to others (4-Hers, parents, volunteers, owners, etc.) who participate in the animal science program; and it covers daily animal care, as well as participation in competition and other 4-H animal activities and events.

Shooting Sports Project Consen

While participating in the Maryland 4-H Shooting Sports project, youth and adults will come into contact with sporting equipment of the appropriate shooting sports discipline, and with participants and instructors handling that equipment. Shooting Sports activities carry inherent risks and can be potentially dangerous despite all safety precautions. The intrinsic dangers of 4-H Shootine Sports activities include but are not limited to:

- Minor injury from equipment operation (pinches, cuts, bruises, etc)
- Discomfort, diminished function, or pain due to body position or activity (muscle soreness, cramping, etc)
- Injury due to strikes from projectiles, equipment, and/or surrounding environmental materials
- Serious physical injury, up to and including death

Horse & Project Pony Consent

While participating in the Maryland 4-H Horse and Pony project, youth and adults may come into close contact with horses, ponies, and other equines. Activities involving equines carry inherent risks and can be potentially dangerous despite all safety precautions. The intrinsic dangers of equine activities include but are not limited to:

- The propensity of equines to behave in ways that may result in injury, harm, or death to persons on or around them
- The unpredictability of an equine's reaction to such things as sounds, sudden movement, and unfamiliar objects, persons, or other animals.
- Certain hazards such as surface and subsurface conditions

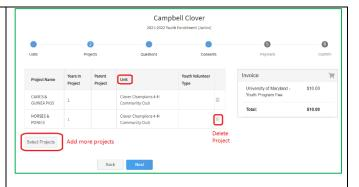


Family Enrollment

Review your project list before continuing to the next step.

- To remove a project from your enrollment, click the trash can icon.
- If you want to change which unit your project is associated with, first delete the project then click the Select Projects button. Choose the correct unit and project to add the project back to your enrollment.

Once you have added all projects you want to participate in for the 4-H year, click the **Next** button.



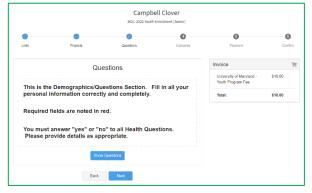
3. Questions

After reading the instructions, click **Show Questions** to go to the Questions page. Complete the enrollment questions. If you were enrolled in 4-H last year, some of the question fields will already be filled with your information. Questions with a red *required* note must be completed before you can move to the next step.

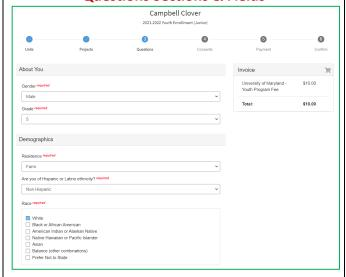
You will be asked to provide information in the following sections:

- About You Gender and grade
- Demographics Race, ethnicity, and residence
- Emergency Contact 1 or 2 adults
- Parent/Guardian 1 or 2 adult parents/legal guardians
- **School** Name and type of school the member attends
 - If your school is not listed, click the second option and enter your school name and type.
- Military Service by your family
- Other questions information for your local 4-H program
 - Communications family preference
 - Languages any languages other than English the member speaks fluently
 - o **T-Shirt size** youth member size
 - Health Information information about health or wellness issues that may affect the member's participation in 4-H programs, activities, and events. A yes/no answer is required for each question; details are optional but encouraged for "yes" answers

Questions Instruction Screen



Questions Sections & Fields





Family Enrollment

Health information is used for program planning purposes only. Additional, more detailed health forms and releases may be required for 4-H events or activities such as camps, overnight trips, contests, etc. Any additional health forms will be collected as part of the registration process for the specific activity or event.

As with all information in the 4-H Online system, health information will be protected as confidential. Only 4-H professionals with administrative access to your record will be able to view it.

Click the **Next** button at the bottom of the screen to move to the next section.

4. Consents

Two consents are required for youth enrollment in the Maryland 4-H program:

- Maryland 4-H Code of Conduct
- Maryland 4-H Publicity Release

After reading the instructions for the Consents section click **Show Consents** to continue.

Code of Conduct

The Code of Conduct outlines behavior expected of 4-H members and families. Youth and parents/guardians should review the Maryland 4-H Code of Conduct together when enrolling. Both the 4-Her and a parent/guardian must electronically sign the Code of Conduct by typing their names in the fields and clicking the "I agree" statement to proceed with the enrollment.

Publicity Release

Maryland 4-H uses photos and video of 4-H programs, activities, and events for recognition and publicity purposes. Parents/guardians may choose whether 4-H can use images or likenesses of their child for these purposes. After reading the Publicity Release document, select the appropriate option and electronically sign by typing the 4-Her's name and parent/guardian's name in the fields. Both names must be typed and an "agree" or "disagree" option must be chosen to proceed with the enrollment.

If you change your mind later in the year about whether you want to allow 4-H to use your child's image, contact your local 4-H office. They can help you change your selection on this consent.

Health Information - 4-H Member

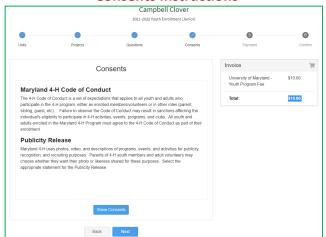
Please answer the following questions regarding the 4-Her's general health and wellness. Parents/guardians are **strongly encouraged**, but not required, to provide the requested information so that Maryland 4-H faculty, staff, and volunteers can best meet your child's needs. Parents/guardians are also encouraged to discuss any health concerns that might affect a 4-Her's participation in certain activities with the club or program leader. In many cases, accommodation or assistance can be given to help the 4-Her have a full, positive experience.

This information will be used for program planning purposes ONLY. Youth and adults who attend certain 4-H events and activities (including camps) will be required to complete and sign a comprehensive 4-H Health Form as part of the registration process.

You must answer each Yes/No question to proceed with enrollment, but it is your choice what detailed information you want to disclose.

Food Allergies: What are they and what reaction do they cause?	
No	
Yes (Describe below)	
50 you have any lood allergies?	

Consents Instructions



Consents

Youth Code of Conduct: Maryland 4-H Youth Code of Conduct Maryland 4-H expects youth participating in programs to behave in an acceptable manner and in accordance with the Maryland 4-H Code of Conduct outlined on the reverse of this document. 4-H participants who engage in unacceptable conduct are subject to discipline. Youth behaviors that are unacceptable under the Code of Conduct include, but are not limited to: Possession, use, or distribution of alcohol and/or illegal or illicit drugs Possession or use of weapons or dangerous materials Possession or use of tobacco products, including smokeless tobacco, e-cigarettes, smokeless "vaping" devices, and/or other nicotine delivery devices

Maryland 4-H Publicity Release

The Maryland 4-H Program and the University of Maryland often use images of "4-Hers in action" to promote programs and activities, recognize achievement, and share the fun of 4-H. Maryland 4-H members and adults may be photographed or videotaped at 4-H events on the local, state, and national level. Images identifying 4-H youth will not be publicized without permission of a parent/guardian, which must be indicated in the 4-Her's current year 4-H Online record. This permission must be renewed annually, at member enrollment.



Family Enrollment

5. Payment

Maryland 4-H charges a \$10.00 enrollment fee for each youth member. You will see the fee reflected on the invoice.

If you enroll more than 3 youth members of your family, you will see the \$10.00 fee on each invoice and be required to designate a payment card for each individual enrollment record. The \$30.00 family fee cap will be automatically applied when the enrollments are approved. Only the first 3 approved enrollments will be charged.

A payment method must be selected for the enrollment fee before the enrollment request can be submitted. Payment must be a valid bank-issued debit/credit card or a prepaid debit card with sufficient funds available.

If you do not already have a payment method saved in your family profile, add card information in the fields and click Add Credit Card. Once you add a card, it will be available for you to select when enrolling additional youth members.

If you already have a payment method saved in your family profile, you may select the existing card or add a new card.

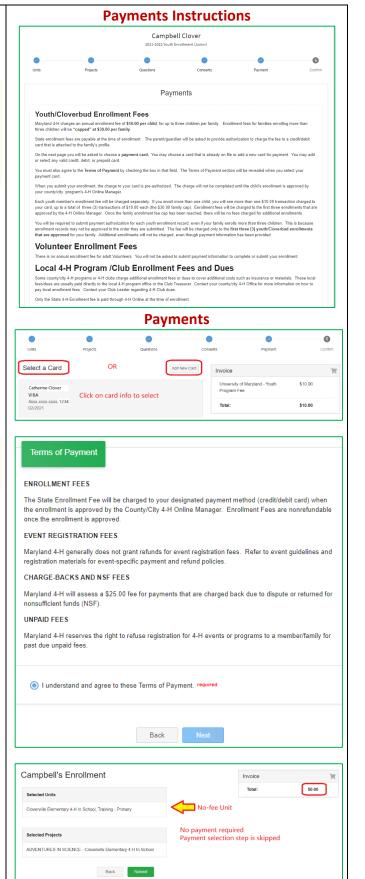
Card information can only be viewed and edited by a family member in the family profile. 4-H Online Managers cannot access or edit card information.

Review the **Terms of Payment** and click the agreement button. Click **Next** to proceed.

TIP: A valid credit/debit card number must be entered or selected to move to the next step. If you cannot proceed to the next screen, be sure you have entered a valid card and checked the Terms of Payment Agreement.

No-Fee Enrollments

Certain 4-H units are designated as "no-fee" because they are funded by sources other than membership fees. If your child selects a "no-fee" unit as their <u>only</u> 4-H unit, you will see that no enrollment fee has been charged. The fee section will reflect \$0.00 when you submit your record. You are not required to select or enter a payment card when submitting a no-fee enrollment, so the payment step will be skipped.





Family Enrollment

6. Submitting Your Enrollment

Review the enrollment and fee information. You will see that payment status is **Pending.**

If you want to make changes, use the **Back** button at the bottom of the screen to return to the page you wish to update. Make the necessary changes then proceed again to the Confirmation screen.

If the information is correct, click the green **Submit** button to complete your enrollment.

When you submit the enrollment, you will no longer be able to edit or change the record. The record will then be reviewed and approved by your local 4-H program's 4-H Online Manager. The enrollment fee will be charged to your payment method when the record is **approved** by the 4-H Online Manager.

Campbell Clover 2021-2022 Vouth Errollment (Junior) Units Projects Questions Consents Payment Confirm Campbell's Enrollment Invoice University of Maryland - S10.00 Vouth Program Fee Total: \$10.00 Selected Units Clover Champions 4H Community Club, Training - Primary Clover Paws 4H Dog Club, Training Selected Projects CAMES & GUINEA PIGS - Clover Champions 4H Community Club HORSES & PONIES - Clover Champions 4H Community Club To change units or projects Salvanta Salvanta Salvanta Salvanta Salvanta Salvanta

7. Confirmation

After you submit your enrollment, you will be returned to the **Member List** of your family profile. You will see the youth's Enrollment Status has changed to "Submitted."

You will also receive an email confirmation that the submitted record has been received. The email will be sent to the email address listed in your family profile. If you don't see the email within 15 minutes of submitting your enrollment, check your email filters and spam folders.

The local 4-H program's 4-H Online Manager will review the enrollment record. If it is complete, they will approve the record and the 4-Her is "officially" enrolled! You will receive an email confirming your enrollment is approved. You will also receive a separate email confirming your enrollment fee payment.

If the 4-H Online Manager has a question about or finds an error in your submitted enrollment record, they will send it back to you with instructions to correct the discrepancy and re-submit.

If you have questions about the Youth Enrollment process or need help completing an enrollment, contact your local 4-H office. They will be happy to help!



